$\gtrsim$  JCSE International Journal of Computer Sciences and Engineering Open Access

**Research Paper** 

## Volume-4, Issue-9

E-ISSN: 2347-2693

# **RRDVCR: Real-Time Reliable Data Delivery Based on Virtual Coordinating Routing** for Wireless Sensor Networks

Venkatesh<sup>1\*</sup>, C S Sengar<sup>1</sup>, Venugopal K R<sup>1</sup>, S S Iyengar<sup>2</sup>, L M Patnaik<sup>3</sup>

<sup>1</sup> Department of Computer Science and Engineering, University Visvesvaraya College of Engineering, Bangalore University,

Bangalore-560 001, India

<sup>2</sup> Florida International University, Miami, Florida, USA

<sup>3</sup> National Institute of Advanced Studies, Bangalore-12, India

## Available online at: www.ijcseonline.org

| Received: 22/Aug/2016   | Revised: 02/Sept/2016                | Accepted: 20/Sept/2016             | Published: 30/Sep/2016     |
|---|--------------------------------------|------------------------------------|----------------------------|
| Abstract— Wireless Sensor Networks are being deployed in industrial application which requires routing path that can delivery   |                                      |                                    |                            |
| sensed data in reliable, energy efficient and low end-to-end delay. A velocity based protocol proposed in [13] co-relates       |                                      |                                    |                            |
| velocity offered by two hop neighbor to required delay of application and determines successor node in path to sensed data      |                                      |                                    |                            |
| toward sink. However, velocity based protocol have more control packets overhead. We propose a Real-Time Reliable Data          |                                      |                                    |                            |
| delivery based on Virtual Coordinates Routing (RRDVCR) protocol, which uses the hop count between source and destination        |                                      |                                    |                            |
| instead of geographic dista   | ance. Further, process of finding fo | orwarding node is on advancement o | f packet offered by node's |
| two-hop neighbor, success probability of link and residual energy at the two-hop neighbor nodes, the data packets are serviced  |                                      |                                    |                            |
| depending on their real-time requirements. To provide differentiated services to each packet, packet progress, link quality and |                                      |                                    |                            |
| residual energy parameters are co-related by co-relation factor. To reduce control overhead selective acknowledgment scheme     |                                      |                                    |                            |
| is used in proposed protocol. Simulation results of proposed protocol demonstrate that decrease in energy utilization is about  |                                      |                                    |                            |
| 22% and 9.5% in comparison to SPEED [8] and THVR [13] protocol, packet success delivery is about 16% and 38% increase           |                                      |                                    |                            |
| in comparison to THVR [13] and SPEED [8] protocol, and control overhead in proposed protocol is 50% less than THVR[13].         |                                      |                                    |                            |
| Keywords— Link Reliability, Maximum Transmission Count [MTX], Virtual Coordinating Routing, Dynamic Co-relation                 |                                      |                                    |                            |

*Keywords*— Link Reliability, Maximum Transmission Count [MTX], Virtual Coordinating Routing, Dynamic Co-relation Factor: f(rt).

#### I. INTRODUCTION

Wireless Sensor Networks has a wide range application namely, intruder tracking, medical care, health diagnosis and fire monitoring [15]. Industrial communication community applications demands rigid end-to-end delivery and reliability [10][13] under the constraints of wireless communication. QoS guarantees for Real-time application can be differentiated into two types: rigid and soft real-time. In rigid real time system, one-way delay tolerance is not allowed. The arrival of a packet after its specified end-to-end delay is considered as default of system. On other hand, in soft real time system, a probabilistic QOS guarantee is expected and delay is tolerated. Therefore, QoS for Real-time application of WSNs should guarantee deterministic or probabilistic end-to-end latency. For real-time application of WSNs, efficiency of energy cannot be neglected because the sensor nodes have a limited energy. Sensor nodes radio can be in active or sleep state to make it energy efficient, if nodes are in sleep state, and they are not able to receive or transmit data during that period. These active or sleep states do not favour the use of sensor networks in rigid real- time data delivery. The channel access

venkateshm.uvce@bub.ernet.in Department of computer science and Eng University Visvesvaraya College of Engineering, Bengaluru,, India

© 2016, IJCSE All Rights Reserved

to the next hop is provided by MAC layer, while the network layer provides the end-to-end transmission time. Using crosslayer design approach optimum results can be obtained [15].

Motivation: The guaranteed delivery of data with low end-toend delay and energy-efficiency is the most demanding requirement in industrial applications of WSNs. The traditional QoS routing protocol based on tree based routing are inefficient for dynamic network topology /asymmetric link characteristics. The geographically based routing achieve maximum packet progress towards destination within end-toend delay. However, it considers only geographic distance rather than number of hops in the expenditure of energy and delay. Shortest-path-first maintains a list of optimal routes between the source and destination satisfying either reliability or timeliness. Hence, it is required to develop a real-time QoS routing protocol that guarantees packet delivery within a deadline and lower energy usage resulting in enhanced lifetime of the network. Contribution: We have proposed RRDVCR protocol and the contributions are listed as follows: (i) Optimum routing path between source and the destination node is achieved in terms of the number of hops using virtual coordinates routing. (ii) Introduce a new dynamic weighting factor that analyses packets differently, depending on the remaining time to meet the end-to-end delay. (iii) A QoS parameter Maximum Number of Transmission Count [MTX] indicates link quality between the two nodes. (iv) Simulation

performance comparison demonstrates low control overhead and energy consumption of the proposed RRDVCR protocol. *Organization:* The structure of a paper as follows: Section 2 reviews on related work. Section 3 gives system model, mathematical model and problem definition. The proposed protocol is explained in section 4. Simulation parameters are listed in section 5. The simulation results discussed in section 6. Conclusions are contained in section 7.

#### I. RELATED WORK

This section summarizes the state of the research work emphasizing the QoS-aware routing protocols. Jalal et al.,[9] propose Multipath Routing Protocol which is Energy-efficient and QoS Aware, it maximizes lifetime by balancing the energy utilization across several nodes; it uses differentiation of service to grant packet that are sensitive to reach destination within the specified delay. However, multipath routing is not suitable because sending packets over multiple path inevitably incurs significant energy cost. Li et al.,[2] use Two-hop neighbourhood information to select the next forwarder node. The packets are routed based on Two- hop velocity and energy utilization. This algorithm reduces packet deadline miss ratio. However, this work enhances lifetime of network at the cost of more energy utilization. Prabh et al.,[3] designed Transmission Scheduling Algorithm for Hexagonal Networks. That ensures that bottleneck node does not idle, with implicit clock synchronization to facilitate scheduling. However, the proposed scheduling algorithm works for only certain topology. Chungetal.,[21] use k-hop neighbor information for geographic packet routing with promising enhancement in routing delay and energy consumption in transmissions. However, as with increase in number of hops, it have low packet reception rate (PRR) and high retransmission cost. Marco et al.,[5] propose Three-hop Horizon Pruning(THP) to minimize the collision due to wireless transmission. The algorithm computes a Dominating Set (TCDS) where each node finds the one-hop neighbor's subset which in-turn use its neighbors of two-hop to reach next nodes which are three hops away. However, it is not feasible to determine link quality between nodes. The drawback is that, frequent HELLO messages have to be exchanged to measure the link quality. Wei et al., [7] addressed the problem of finding optimum number of forward nodes, with complete dominant and partial dominant pruning. It uses two-hop to neighborhood information minimize redundant transmissions. However, a intermediate node determine whether to rebroadcast the packet based on termination criterion that guarantees delivery. If no such termination criteria exists, then all packets are dropped. Katia et al., [6] propose Medium Access protocol with Traffic-Adaptive (TRAMA) a collision-free channel access is provided in Wireless Sensor Networks. Based on traffic, it uses election scheme at each node to find the time slot. Each node switches a low-power, idle state. However, proposed protocol is suited for delivery guarantees and energy efficiency than delay sensitive applications. The protocols [8][11][12] achieve realtime end-to-end delay requirement by selecting the next forwarding node based on the velocity offered by one-hop

neighborhood. Joseph et al., [4] propose Low-media Access scheme to minimize duty cycle and idle time. However, it does not address packet delivery guarantee and reliable data transmission. Bile et al., [25] designed ZigBee routing protocol that uses Hierarchical Tree Routing [HTR]. It meets the endto-end delay requirements but it consumes more energy. The real-time QoS routing protocol for WSNs designed in [17]. It determine optimum paths using enhanced Dijkstra's shortest path algorithm for requirements of both real-time and nonreal-time during connection establishment. Different paths are chosen for traffic of real-time and non-real-time. It uses a queuing model to serve both traffic. However, it does not consider asymmetric nature of channel, and the priority based queuing is too complex for resource constrained sensor nodes. A modified version of AODV protocol is proposed in [16], with prioritized packets based on its urgency. Packets with rigid end-to-end delay requirement are assigned with higher priority and are allowed through critical energy nodes and improves the network lifetime. However, the protocol has higher packet loss ratio. Geographic Opportunistic Routing [18] selects and prioritizes the forwarding node that meets required delay and end-to-end reliability. It uses one-hop neighbourhood information for determining node position. There is an increase in the control packets resulting in higher energy consumption. Gradient Routing with Two-hop [19] uses selective acknowledgement scheme to update the neighbor information. How- ever, the protocol does not uses link reliability between the nodes while making routing decision. Jianwei et al., [20] propose Reliable Reactive Routing Enhancement [R3E] protocol that use biased backup scheme to determine guide path. It optimizes the packet delivery ratio and minimize the energy utilization. However, construction and maintenance of virtual path during route discovery introduces high overhead.

### III. SYSTEM MODEL AND PROBLEM

#### **STATEMENT**

#### A. Virtual coordinate Routing for WSN

The proposed algorithm adopts virtual coordinate routing protocol which enhances packet delivery reliability. The sink node builds reverse path tree by propagating advertisement (ADV) packets to gather the data from the sensor nodes, the ADV packet contain variables: sinkID, sourceID, residual energy, link quality (MTX) value and height-count. In each ADV packet, the sink node is set to height-count to 1. The height-count at the node is the minimum energy oriented and minimum number of hops to forward the packet from the i<sup>th</sup> node to the sink. Upon obtaining the ADV packet, each node's height is set which is equal to height-count in the packet and increments height-count by 1 and rebroadcast the ADV packets to its neighbor. The height-count of each node is indicated as Nh. The height-count for the sink node is set to 0. The height-count of source node and any node i is indicated as h<sub>s</sub> and h<sub>i</sub>.

#### International Journal of Computer Sciences and Engineering

#### B. Reliabity Estimation Model

Several methods are introduced to indicate link quality they are: Strength of Received Signal (RSS), Quality Indicator of Link (LQI) and Expected Transmission Count (ETX). The measurement of RSS, LQI are not accurate because of noise and interfering transmission [23]. Hence, they are not considered as link-quality metric. RSS is a signal-based indicator, and it is not relevant to the received packets. Therefore, RSS cannot be used as metric to express the linkquality. The LQI is another metric to indicate the link-quality, the LQI is a built- in parameter in CC2420 [7] chip that is used in most wireless sensor node, LQI uses the average correlation value of RSS for each receiving packets. Expected Transmission Count (ETX) is the anticipated value of transmissions that transmit packets successfully over wireless links in a both direction. The forward delivery ratio  $d_t$  is represent the probability of packets received successfully at the receiver. The reverse delivery ratio d<sub>r</sub> represent the acknowledgement packets reception of at the sender. The probability of successful delivery of a packet at receiver and its acknowledgement at sender is given as:

$$P_{succ} = d_r \times d_t \tag{1}$$

The ETX is probability of successful transmissions [23], as shown below

$$ETX = \frac{1}{p_{succ}} = \frac{1}{d_r \times d_t}$$
(2)  
$$ETX = \frac{1}{p_{succ}} = \frac{1}{d_r \times d_t}$$

Although ETX metric is very efficient, However this metric is based on the behavior of the link (E[Psuc]), but ETX does not check whether the current success probability (curPsuc) results in better delivery of packet. Whenever current success probability (curPsuc) is less than the maximum number of retransmission permitted by MAC-layer, probability that delivered packets are discarded because, number of retransmissions is increased. Therefore, it is necessary to consider account of the maximum number of re-transmissions permitted by the MAC layer. The physical layer properties and important in measuring the link quality in wireless networks to improve the performance. This paper defines the new metric called Maximum Transmission Count [MTX] which denotes the required number of transmissions on a link by considering the maximum number of re-transmissions permitted by the MAC-layer (MaxRetry). Minimum success probability Pl(i,j) offered by link between nodes *i* and *j*) is denoted as

$$Pl(i, j) = \frac{1}{MaxRetry}$$
(2)

If current success probability curPsuc(i,j) is less than the minimum success probability Pl(i,j) offered by link between nodes i and j,the MTX metric is then defined as

$$MTX(i, j) = \begin{cases} \frac{1}{curP_{succ}(i, j)} \text{ for } curP_{succ}(i, j) \ge Pl(i, j) \\ \frac{1}{Pl(i, j)} \text{ for } curP_{succ}(i, j) \le Pl(i, j) \end{cases}$$
(4)

C. Forwarding Metric

For node *i*, N(i) represent *i* s one hop neighbors node set. The source and sink nodes are labelled by *S*, *Dest* respectively. *N1* (*i*) consists of the one-hop neighbors in one-hop area.  $N_2$  (*i*) is two-hop neighbors of node *i*. The number of hops between nodes *i* and *j* is represented by  $N_h(i,j)$ . Therefore, let  $S_p$  represent the expected packet progress towards sink for a given end-to-end delay  $D_{req}$ .

$$S_p = \frac{N_h(S, Dest)}{D_{req}}$$
(3)

Where  $N_h$  (*S*, *Dest*) represents the Number of hops from the Source to the Sink.

 $FN_{(i \to j)}^1$  (*i*) denotes one-hop forwarding node (FN) among the neighbours of node *i* and can forward packets towards the sink. Let C(1,i) denotes such available one-hop forwarder set for node *i*.

$$FN_{(i \to j)}^{1}(i) = \{ j \in N_{1} : N_{h}(i, Dest) - N_{h}(j, Dest) \quad (4)$$

Let  $FN_{(i,j \to k)}^2(i)$  denotes two-hop forwarding nodes for node i, and can forward packets towards the sink. Let C(2,i) denotes such available two-hop forwarder set for node i.

$$FN_{(i,j\rightarrow k)}^{2}(i) = \{j \in FN_{(i\rightarrow j)}^{1}(i) : N_{h}(i, Dest) - N_{h}(k, Dest)\}$$
(5)

The required packet progress speed offered by two-hop neighbors is determined. Thus Sp(i,j,k) be the set of two-hop neighbors that provides required two-hop packet speed, which is calculated as:

$$S_{p}((i,j) \rightarrow k) = \frac{N_{h}(i,Dest) - N_{h}(k,Dest)}{ed_{(i,j)} + ed_{(j,k)}}$$
(6)

Where ed(i,j) is the expected channel/medium latency from node *i* to node *j* and ed(j,k) is expected media latency from node *j* to node *k*. Any (k) two-hop neighbour node of node i that has packet progress greater than  $S_p((i,j) \rightarrow k)$  is selected as a forwarder and it is included in a set called potential Forwarder Node (*FN*<sub>set</sub>) By taking residual energy level and the speed offered by forwarding nodes, THVR [13] has the following definition:

$$ve(i, j, k) = \beta \times \frac{S_p((i, j) \to k)}{\sum_{k \in (FN_{set})} S_p((i, j) \to k)} + (1 - \beta) \times \frac{\frac{L_j}{E_j^0}}{\sum (\frac{E_j}{E_i^0})} (7)$$

The second term indicates residual energy of the nodes and initial energy at the instant of forwarding node (*k*) and  $\beta$  is a weighting factor. End-to-End delay performance is achieved for greater value  $\beta$ . Otherwise, it distributes traffic to nodes

Vol.-4(9), Sep 2016, E-ISSN: 2347-2693

 $\boldsymbol{L}$ 

#### International Journal of Computer Sciences and Engineering

that has higher energy level. However, by fixing the coefficient of  $\beta$  value, real time and non-real time packets are serviced without any priority. In real-time application, each packet has different priority and different remaining time to meet the end- to-end delay. Hence, it is required to have adaptive coefficient depending on the remaining time to satisfy the required end-to-end delay and prioritize the packets. We proposes a adaptive coefficient value.

$$sie(i, j, k) = f(n) \times \frac{S_{p}((i, j) \to k)}{\sum_{k \in (FN_{set})} S_{p}((i, j) \to k)} + f(n) \times \frac{MIX(i, j)}{\sum_{k \in (FN_{set})} MIX(i, k)} + En$$
(10)
where  $En = (1 - f(n)) \times \frac{\frac{E_{k}}{E_{k}^{0}}}{\sum_{k \in k} E_{k}^{0}}$ 

Where  $rt = D_{req} t_j$  is the remaining time to satisfy the end-toend delay of the packet, and  $t_j$  is time required for a node j to forward the packet. The function f(rt) should satisfy following two condition,

- i. The value of  $f(rt) \in [0,1]$  and
- ii. f(rt) is an inverse function. Based on above conditions, the f(rt) function can be

$$f(rt) = \begin{cases} 1 - \frac{rt}{D_{req}} \text{ fo } r \frac{rt}{D_{req}} \ge \frac{h_i}{h_s} \quad (11) \\ \frac{rt}{D_{req}} \text{ fo } r \frac{rt}{D_{req}} \le \frac{h_i}{h_s} \end{cases}$$

Whenever the node wants to send a data packet, it identifies the forwarding node based on (13). In this work, when a sensor node has less remaining time to satisfy delay requirement of a packet, it finds the forwarder in its two-hop neighborhood that has higher speed of packet progress and it is more reliable. If sensor node has more remaining time to meet delay requirement, then sensor node selects forwarder node among its two-hop neighbors that has higher residual energy. If there are no nodes in two-hop neighbors that satisfy the required speed and more reliable then the node position is checked to find out the node that is near to sink and has higher residual energy and, it is worthwhile to forward the packet. If there is no node in two-hop neighborhood of sender that does not satisfy the required conditions, then the packets are dropped. In other scenario, the success probability of packet (MTX values), speed of packet progress and current status of energy availability at node is updated for every 2s. This update information is used to select the forwarding nodes among the two-hop neighbors of node. These process is repeated for 7 times. If the total number of attempt to transmit the packet is exceed 7, then packet is dropped. The maximum number of re-transmissions of a packet in each node is based on the link loss rate.

#### D. Problem Statement

We formulate reliable and energy efficient data delivery based on virtual coordinating routing for Wireless Sensor Networks (WSNs) as diversified objective with various constraints optimization problem

Find 
$$\left\{ \prod_{k} (Max(sre(i, j, k))) \\ where \ k \in FN_{(i, j \to k)}^{2}(i) \subseteq C_{(2, i)} \right\}$$

Subject to

$$ed(FN_{(i,j\rightarrow k)}^{2}(i)) \leq D_{req}$$
$$MTX(i,j) \geq pl(i,j)$$
$$E_{(k,res)} \geq E_{th} \text{ where } k \in FN_{(i,j\rightarrow k)}^{2}(i)$$

The objective of the paper is to determine the optimal number of potential two-hop Forwarding Nodes(FNs) that is more reliable, offers required packet advancement towards destination and has maximum residual energy.

#### E. Media-Delay Estimation Model

Let  $T_k$  be the single hop channel delay of j<sup>th</sup> candidate, the channel delay can includes the delay of back-off and transmission of data packet at the sender. The next part is the coordination delay of candidate that is the time required for the k<sup>th</sup> candidate to send acknowledge to sender. The one-hop channel delay is represented in Equation 12, and delay of the signal propagation is ignored

$$ed(i, j) = T_{i_{Boff}} + T_{i_{Data}} + j(T_{SIFS} + T_{Ack})$$
 (8)

Where  $Ti_{Boff}$  is random back-off time for the sender to capture the channel.

#### IV. PROPOSED ALGORITHM

In the proposed algorithm, there are three modules: a twohop neighbor nodes module to find two-hop neighbor nodes, a Maximum Transmission Count (MTX) module to determine link reliability, and a forwarding node metric x with dynamic co-relation factor f (RT) module to determine forwarding node. Initially, the hop count for the sink is set to zero. The number of hops between a pair of nodes i and j is represented by Nh(i,j). For a given node *i* its neighbor of onehop nodes and two-hop nodes are determined using Function 1. In function 1, a sensor node sends HELLO packets to its neighbor nodes, in turn the neighbor nodes send HELLO packets to its neighbors. Among these one-hop neighbors of node *i*, Function 1 determines the subset of one-hop which cover maximum number of two-hop of node *i*. These subset of one-hop nodes are used to forward the packets to two-hop nodes. Whenever two or more one-hop neighbors covers the same number of two-hop neighbors, then selection of onehop neighbor is on basis of residual energy and minimum end-to-end delay. When node i has packet to transmit, it finds set of potential forwarding nodes among the two-hop nodes. The packet progress towards destination offered by each twohop neighbor node of i is determined based on equation 10 and its neighbor nodes, in turn the neighbor nodes send HELLO packets to its neighbors.

Data: i, N<sub>1</sub>,i Result: C<sub>2</sub>,i Initialization: C<sub>2</sub>,i=0 for (i=1; i  $\leq | N_1, i | ; i++)$  do Add  $i \in N_1(i)$  which covers max(uncovered  $(N_2 (i))$  to set C<sub>2</sub>,i Add  $i \in N_1(i)$  if uncovered  $(N_2 (i))$  covered by i only if (C<sub>2</sub>,i = = C<sub>2</sub>,j) then Find Comb(max(E<sub>n, res</sub> and min(ed)) Add(Comb(max(E<sub>n, res</sub> and min(ed))) to set C<sub>2</sub>, i end end

Function 1: Subset of two-hop nodes as a forwarding nodes

```
Data: N(i), N<sub>2</sub>(i), N<sub>h</sub>(i, Dest), N<sub>h</sub>(k, Dest), Dest, i

Result:FN<sup>2</sup><sub>(i,j->k)</sub>(i),FN<sup>1</sup><sub>(i->j)</sub>(i)

Initialization:FN<sup>2</sup><sub>(i,j->k)</sub>(i) = 0,E<sub>avl</sub> = 5J h<sub>Dest</sub> = 0

D_{req} = \frac{N_h(i, Dest)}{ed(i, Dest)}

for each k \in FN<sup>2</sup><sub>(i,j->k)</sub> (i) do

s_p((i,j) \rightarrow k) = \frac{N_h(i, Dest) - N_h(k, Dest)}{ed(i,j) + ed(j,k)}

if (S_p((i,j) \rightarrow k) \ge D_{req}) then

FN<sub>set</sub> = S<sub>p</sub>((i,j) → k)

for each k \in FN<sub>set</sub> do

if(MTX(MTX(i,j) \ge 0.5), k) \ge 0.5) then

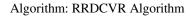
Run Equation 10

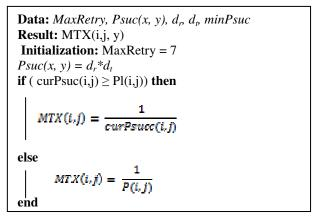
end

return(\pi(Max(sre(i,j,k))))

end

return
```





Function 2: MTX (i,j)

### V. SIMULATION PARAMETERS

The proposed protocol RRDVCR is simulated and evaluated using ns-2 [25]. It is compared with THVR[13] and SPEED[8]. The simulation network consists of 200 nodes deployed in a 200mX200m area. Distribution of nodes follows Poisson process with a 0.005 node / m2 node density. The location of source nodes is at the region (15m, 25m) while the sink in the area (155m, 125m). The source generates a CBR flow of 1 packet/second and a packet size of 150 bytes. The energy consumption at Datalink layer, quality of link and other parameters are set according to specification of Mica2 Motes [24] with MPR400 radio as per THVR [13]. THVR [13] and SPEED [8] are QoS based protocols and main simulation parameters are PDMR (Packet Deadline Miss Ratio), ECPP (Energy Consumed Per Packet is the total energy utilized by the all packets transmitted successfully), the packet average delay (mean of packet delay) and worst case delay (largest value sustained by the successful transmitted packet) are obtained.

## VI. PERFORMANCE ANALYSIS

This section, the performance of the proposed algorithm RRDVCR based on simulation results are discussed. Fig. 1 shows the number of packets missed with given different end-to-end delay. In the beginning, miss ratio is between 78% and 80% in the proposed protocol while in THVR [13] protocol it is 80%. The packet loss increases as the forwarding nodes are not offering the required packet progress towards destinations. As end-to-end delay is increased, the forwarding nodes meet the expected end-to-end delay. With 1200s as end-to-end delay, it is noticed that number of packets missed is lower compared to the existing protocol as higher number of forwarding nodes are available to forward the packets. At interval 1500s to 1800s end-to-end

delay, almost all the packets reach the destination. The number of packets missed is almost zero as void space between the forwarding nodes is less and more forwarding nodes are available with required speed.

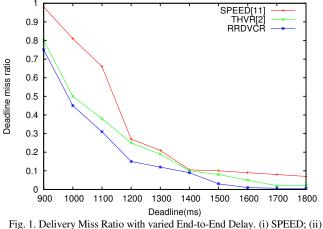


Fig. 1. Delivery Miss Ratio with varied End-to-End Delay. (1) SPEED; (11) THVR; (iii) RRDVCR

Fig. 2 shows consumption of energy by each packet that are transmitted successfully from the originator node to the destintion node. In THVR [13], more number of control packets are exchanged since it uses proactive approach for updating two-hop neighbor information. The RRDVCR forward packets in smaller number of hops with reduced number of control packets and hence it requires less energy. It is observed from the figure that the consumption of energy is more during 900s to 1100s deadline.

Fig. 3, shows the performance of RRDVCR with multiple source nodes. These multiple source node generates data into networks at their own speed.

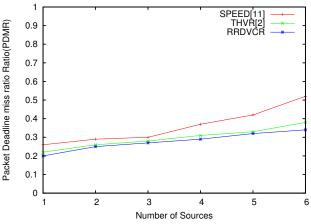


Fig. 3. Delivery Miss Ration with varied number of sources. for (i) SPEED; (ii) THVR; and (iii) RRDVCR; the number of source nodes changed from 1 to 6.

The probability of delivering packets successfully decreases as transmission from multiple source nodes generate huge traffic in networks that cause congestion, increase channel contention in the network resulting in higher packet collision and retransmission of packets. It is observed that as the count of source nodes increase, the total number of packets unable to reach the destination also increases. The packet deadline miss ratio is about 23% in RRDVCR when number of sources in network are 4. As number of source nodes are increased from 4 to 6, the packet deadline miss ratio increase from from 23% to 24% in RRDVCR, whereas in THVR [13] it increases from 24% to 25%. In SPEED [8] protocol, the packet deadline miss ratio is about 50%, since it considers one-hop information to select forwarding nodes and hence packets travel more distance to reach destination.

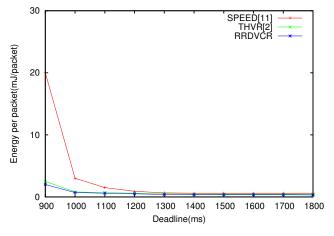


Fig. 2. Energy consumed per successfully transmitted packet. (i) SPEED; (ii) THVR; and (iii) RRDVCR

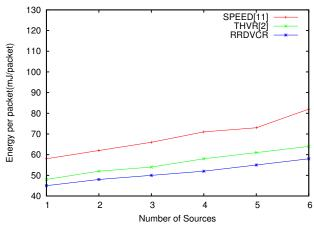


Fig. 4. Energy consumed per successfully transmitted packet with varied number of source nodes. (i) SPEED; (ii) THVR; and (iii) RRDVCR

#### International Journal of Computer Sciences and Engineering

Fig. 4 indicates the required energy for every packet transmission with varying number of source nodes on the networks. One common characteristic observed is that for all existing protocols and the proposed protocol, energy consumption during transmission of packets increases with the increase in the total number source nodes in network. The RRDVCR protocol is energy-efficient compared to existing protocols as it delivers packets in smaller number of hops with minimum number of control packets. RRDVCR uses piggyback concept to update link status between nodes. In THVR [13], energy consumption is more because of (i) twohop information is updated frequently with control packets which requires more energy. (ii) The increase in number of source nodes results in more number of transmission of packets from different sources, which leads to congestion at different layers. The energy consumption is 46mJ in RRDVCR, 48mJ in THVR [13] and 58mJ in SPEED [8]. When sources are increases to 6, consumption of energy increases. It is 80mJin SPEED [8], 66 mJ in THVR [13] and 49mJ in our protocol RRDVCR. It indicates that RRDVCR results in lower value of deadline miss ratio and lower consumption of energy for each successfully transmitted packet. It is 74% more efficient than THVR[13]and SPEED[8].

Fig. 6 shows number of packets miss rate before the forwarding nodes fail to forward packets. The maximum tolerance for probability of forwarding node failure is set to 0.5 in our simulation. Whenever the probability of forwarding node failure exceeds 0.5, then such forwarding node is called as dead node. The probability of forwarding node failure means either it does not satisfy the packet progression speed or the residual energy is less than the threshold energy.

Fig. 5 shows impact of co-relation factor f(rt) on network performance. When the co-relation factor f(rt) is set to 0.1

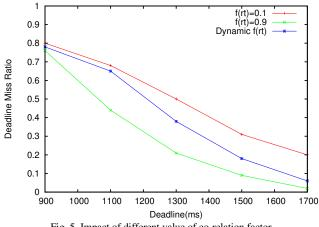
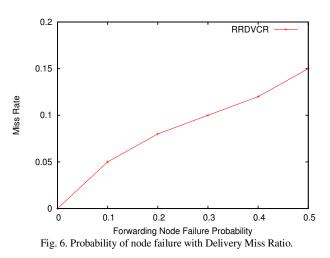


Fig. 5. Impact of different value of co-relation factor.



the co-relation factor favors energy balance and ignores the end-to-end delay. Packets unable to reach destination within the specified end-to-end delay are more. When the co-relation factor is set to 0.1, with a rigid end-to-end delay(900 ms), 80% of packets are unable to reach the destination. As end-toend delay is relaxed, the forwarding nodes get time to forward more number of packets and the packet miss ratio gradually reduces. Whenever co-relation factor f(rt) is set to 0.9, it meets the end-to-end delay requirement rather than energy balance. Every packet has its own remaining time to satisfy the deadline and each node services a packet differently and hence the co-relation factor f(rt) is varied dynamically. The packet miss ratio decreases to 7% to 8%

Fig. 7 illustrates the number of hops that exist between the source and the destination. Optimum number of hops between source and destination is achieved in RRDVCR. When the network has 10 nodes, the hops between source to destination is about 4 which is 60% of the total network size. This is because network is sparse and nodes are placed at a far distance, to transfer data packets between the source and the destination; 60% of intermediate nodes act as router to forward packets. In THVR[13] the number of hops between source and destination is more when compared to proposed algorithm; this is because it does not estimate the success probability between nodes and the forwarding node selection is based only on geographic distance offered by two-hop neighbors. the number of hops between the source and the destination for network size 20,30,40 is 9,12,17 in proposed algorithm and in THVR[13] it is 13,19,26. This difference is due to the intermediate nodes having its neighbor node's probability of success, and neighbor node packet progress towards destination in-terms of number of hops. As simulation progresses all the nodes get update of success probability of its neighbor node and number of hops remaining to reach destination, the nodes in proposed algorithm converge fast as compared to THVR [13]. Because of these reasons, the number of hops between the source and the destination is less in the proposed algorithm.

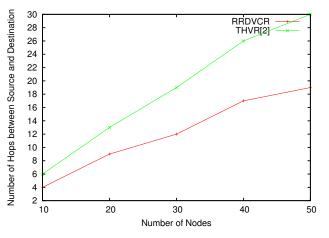


Fig. 7. Comparison of Number of Hopes. (i) RRDVCR; and (ii) THVR[13]

#### VII. CONCLUSION

The Proposed RRDVCR is based on virtual coordinate routing. The proposed protocol employ a link quality estimation method (MTX:Maximum Transmission Count) which helps in selecting the link that has high reliability. The link reliability, packet advancement and residual energy of node are the parameters taken into account during selection potential forwarding nodes. The dynamic co-relation factor is introduced in this paper that co-relates different metric during potential forwarding node selection and the real- time or nonreal-time packets are serviced accordingly remaining time meet the deadline. The simulation results shows improvement in packet success delivery ratio within specified deadline, energy consumption during transmission of packet for varied number of source node is decreased. With dynamic corelation factor, number of packet missed to reach destination within end-to-end delay is reduced.

#### **VIII. REFERENCES**

- Jung J, Park S, Lee E, Oh S, Kim SH "OMLRP: Multi-hop Information Based Real-time Routing Protocol in Wireless Sensor Networks," IEEE Wireless Communications and Networking Conference (WCNC), pp. 1-6, 2010.
- [2] Y. Li, C. S. Chen, Y.-Q. Song, Z. Wang, and Y. Sun "A Two-Hop Based Real-Time Routing Protocol for Wireless Sensor Networks," in Proceedings. IEEE WFCS, pp. 65-74 May 2008.
- [3] K. S. Prabh and T. F. Abdelzaher "On Scheduling and Real-Time Capacity of Hexagonal Wireless Sensor Networks," in Proceedings. ECRTS, pp. 136-145, 2007.
- [4] J. Polastre, J. Hill, and D. Culler, "Versatile Low Power Media Access for Wireless Sensor Networks" in Proceedings ACM SenSys, pp. 95-107, 2004.
- [5] M. A. Spohn and J. J. Garcia-Luna-Aceves, "Enhancing Broadcast Operations in Adhoc Networks with Two-Hop Connected Dominating Sets," in Proceedings. IEEE MASS, pp. 543-545, 2004.
- [6] V. Rajendran, K. Obraczka1, and J. J. Garcia-Luna-Aceves, "Energyefficient, Collision-free Medium Access Control for

Wireless Sensor Networks" IEEE Transactions on Mobile Computing, Wireless Networks, vol. 12, no. 1, pp. 63-78, Feb. 2006.

- [7] Umesh Kumar Singh, Shivlal Mewada, Lokesh Laddhani and Kamal Bunkar, "An Overview & Study of Security Issues in Mobile Ado Networks", International Journal of Computer Science and Information Security (IJCSIS) USA, Vol-9, No.4, pp (106-111), April 2011.
- [8] T.He,J.Stankovic, T.Abdelzahar, and C. Lu, "A Spatiotemporal Communication Protocol for Wireless Sensor Networks" IEEE Transaction on Parallel Distributed System, vol. 16, no. 10, pp. 995-1006, October 2005.
- [9] Payel Ray, Ranjan Kumar Mondal, Debabrata Sarddar, "Efficient Path Reconstruction for Wireless Sensor Network", International Journal of Computer Sciences and Engineering, Volume-04, Issue-05, Page No (140-146), May -2016
- [10] Sujata Agrawal, K.D. Kulat and M. B.Daigavane, "Evaluation of Routing Algorithm for Ad-hoc and Wireless Sensor Network Protocol", International Journal of Computer Sciences and Engineering, Volume-01, Issue-02, Page No (11-18), Oct -2013
- [11] E. Felemban, C. G. Lee, and E. Ekici, "MMSPEED: Multipath MultiSPEED Protocol for QoS Guarantee of Reliability and Timeliness in Wireless Sensor Networks" IEEE Transactions on Mobile Computing, vol. 5, no. 6, pp. 738-754, June 2006.
- [12] O. Chipara, Z. He, G. Xing,Q. Chen, X. Wang, C. Lu, J. Stankovic, and T. Abdelzaher, "Real-time Power-aware Routing in Sensor Networks" in Proceedings 14th IEEE International Workshop Quality Service, pp. 83-92, June 2006.
- [13] Yanjun Li, Chung Shue Chen, Ye-Qiong Song, Zhi Wang, Member and Youxian Sun, "Enhancing Real-Time Delivery in Wireless Sensor Networks With Two-Hop Information," IEEE Transactions on Industrial Informatics, vol. 5, no. 2, pp 113-122, May 2009.
- [14] B. Nefzi and Y.-Q. Song, "Performance Analysis and Improvement of Zigbee Routing Protocol," in Proceedings IFAC FET, pp. 199-206, November 2007.
- [15] R.Nathiya and S.G.Santhi, "Energy Efficient Routing with Mobile Collector in Wireless Sensor Networks (WSNs)", International Journal of Computer Sciences and Engineering, Volume-02, Issue-02, Page No (36-43), Feb -2014
- [16] N. Boughanmi and Y.-Q. Song, "A New Routing Metric for Satisfying Both Energy and Delay Constraints in Wireless Sensor Networks" Journal on Signal Processing System, vol. 51, no. 2, pp. 137-143, 2008.
- [17] K. Akkaya and M. Younis, "An Energy-aware QoS Routing Protocol for Wireless Sensor Networks" in Proceedings ICDCS, pp. 710-715, May 2003.
- [18] Shamneesh Sharma, Dinesh Kumar and Keshav Kishore, "Wireless Sensor Networks- A Review on Topologies and Node Architecture", International Journal of Computer Sciences and Engineering, Volume-01, Issue-02, Page No (19-25), Oct -2013
- [19] Pham Tran Anh Quang and Dong-Sung Kim, "Enhancing Real-Time Delivery of Gradient Routing for Industrial Wireless Sensor Networks" IEEE Transaction on Industrial Informatics., vol. 8, no. 1, pp. 61-68, February 2012.
- [20] Jianwei Niu,Long Cheng, Yu Gu, Lei Shu and Sajal K. Das, "R3E: Reliable Reactive Routing Enhancement for Wireless Sensor Networks" IEEE Transaction on Industrial Informatics, vol. 10, no. 1, pp. 784-794, 2013.

### © 2016, IJCSE All Rights Reserved

- [21] Pradeep Sharma, Shivlal Mewada and Aruna Bilavariya, "Group Rekeying Management Scheme for Mobile Ad-hoc Network", International Journal of Scientific Research in Network Security and Communication, Volume-01, Issue-05, pp (5-12), Nov -Dec 2013..
- [22] Fariborz Entezami, Martin Tunnicliffe, and Christos Politis, "Find the Weakest Link" IEEE Vehicular Technology Magazine, pp. 28-38, September 2014.
- [23] J. Jung, S. Park, E. Lee, S. Oh, and S. H. Kim, "OMLRP: Multihop Information Based Real-time Routing Protocol in Wireless Sensor Networks" in Proceedings of IEEE Wireless Communication Network Conference, pp. 1-6 April 2010.
- [24] Crossbow Motes, [Online]. Available: http://www.xbow.com.
- [25] NS-2,[Online].Available: http://www.isi.edu/nsnam/ns/

## **Author Profiles**

Venkatesh is currently working as Assistant Professor, Department of Computer Science and Engineering, University Visvesvaraya College of Engineering, Bengaluru, he is currently working towards his Ph.D in the area of interest includes Quality of Services that guarantee reliable and timeliness in wireless sensor networks.

K R Venugopal is currently the Principal, University Visvesvaraya College of Engineering, Bangalore University, Bangalore. He obtained his Bachelor of Engineering from University Visvesvaraya College of Engineering. He received his Masters degree in Computer Science and Automation from Indian Institute of Science Bangalore. He was awarded Ph.D. in Economics from Bangalore University and

Ph.D. in Computer Science from Indian Institute of Technology, Madras.

L M Patnaik is Adjunct Professor and INSA Senior Scientist, National Institute of Advanced Studies, IISc Campus, India. He was a Professor since 1986 with the Department of Computer Science and Automation, Indian Institute of Science, Bangalore. During the past 35 years of his service at the Institute he has over 700 research publications in refereed International Journals and refereed

International Conference Proceedings. He is a Fellow of all the four leading Science and Engineering Academies in India; Fellow of the IEEE and the Academy of Science for the Developing World. He has received twenty national and international awards; notable among them is the IEEE Technical Achievement.



