Vol.-6, Issue-5, May 2018

Experimental Investigation on mechanical properties of Al6061 Hybrid Metal Matrix Composite Reinforced with Silicon Carbide and Graphite

N. Nandakumar

Department of Mechanical Engineering, Government College of Technology, Tamil Nadu, India

*Corresponding Author: nannthu@yahoo.com

Available online at: www.ijcseonline.org

Accepted: 16/May/2018, Published: 31/May/2018

Abstract - Aluminium (Al6061) possesses excellent Castability and considered as the prominent materials widely used for various mechanical applications. Lower mechanical properties such as strength, hardness and wear resistance of the Aluminium alloy is major limitation for their use in many areas. Their limitation can be prevailed by producing hybrid metal matrix aluminium composites with appropriate selection of reinforcement material and process. In this present experimental work, Graphite is chosen as reinforcement material owing to its exceptional wear and heat resistant properties and the other reinforcement material Silicon Carbide - for its Hardness, tensile strength and enhancing yield strength characteristics. The reinforcement materials were added and by stir-casting method the cast components were produced and are subjected to various tests to find their improved Properties. Wear test was carried out using pin-on-disk wear testing machine and the microstructure analysis was studied on an Inverted optical metallurgical microscope at a magnification factor of 200X. The values obtained from the test result shows that Al6061 alloy hybrid metal matrix composite processed with addition of different weight percentage of reinforcement particles Silicon Carbide (SiC) and Graphite (Gr) in volume percentage combinations resulted in the significant improvement in mechanical properties.

Keywords - Castability, hybrid metal matrix, Stir casting, mechanical properties, wear behavior

1. INTRODUCTION

Hybrid composite materials are the popular emerging materials in recent years for various engineering domain. The volume and area of applications of composite materials have progressively, pertaining developed and conquering upcoming markets persistently. Components made from cast iron with graphite or steel consisting of carbides and metallic binders comes under this cluster of composite materials. The fabrication of hybrid metal matrix composites (HMMCs) with aluminium as a matrix and SiC/MoS2 as reinforcing particles have got enormous advantages that can meet about all prospects of engineering application. The interest of this work was made use of micro graphite as well as combination of graphite and silicon carbide as the reinforcing agent for Al6061 alloy so that the end products is a combination of the desired hardness, tensile strength and wear resistance.

The intention of the work is to fabricate the metal matrix composites of A6061 alloy with silicon carbide, micro graphite and various combinations of concentrations of micro graphite and silicon carbide by stir casting process. The composition of reinforcements used in A6061 alloy and reinforcement materials include are Graphite and Silicon Carbide. To study the Tensile strength, Hardness and wear rate of the Al6061 composite using UTM, Brinell hardness equipment and disc wear machine respectively.

2. MATERIALS AND METHODS

Al6061 is selected as the base material due to its excellent mechanical characteristics and ductility along with good corrosion resistance. But it has low wear resistance and low strength; these problems may be overcome by proper selection of reinforcement material. Al6061 has many applications because of its low cost and improved mechanical property.

2.1 REINFORCEING MATERIAL

Silicon carbide (SiC) and Graphite (Gr) have been selected as the reinforcement material due to its excellent wear, corrosion resistance and warping at the elevated temperature. These particles frequently act as a third body abrasive that lead to increase in these mechanical properties. Grains of silicon carbide are bonded together by sintering to form very hard ceramics that are extensively used in various applications requiring high endurance, such as brakes, clutch system and ceramic plates in bulletproof application. Silicon carbide particles have high strength, high hardness, high thermal conductivity, high elastic modulus and excellent thermal shock resistance. It is mainly used in fixed and moving turbine components, seals and bearings, ball valve parts, hot gas stream liners and heat exchangers.

Graphite is a crystalline type of carbon, a semi metal and forms one of the allotropes of carbon. It is in stable form of carbon under standard conditions. They are generally available in the form of crystalline flake graphite, amorphous graphite and lump graphite. Graphite generally have layered and planar structure. In each layer the carbon atoms are arranged in a honeycomb lattice with the separation of 0.142 nm and the distance between planes is 0.335 nm covalent bonds exists between these molecules. Flake graphite is the most physically occurring form of graphite that is usually found as discrete flakes ranging from 50-800 micrometer in diameter and 1-150 micrometer thickness.

3. EXPERIMENTAL METHODOLOGY

The experimental setup for making hybrid composite by stir casting essentially consists of an electric furnace with a mechanical stirrer. The electric furnace consists of crucible with a capacity of 2kg. The maximum operating temperature of the furnace is 1000°C. The current rating of furnace is single phase 230V AC, 50Hz. The matrix material is aluminium alloy Al 6061. The reinforcements comprising of volume % of Silicon Carbide (SiC) and Graphite (Gr) with (0+0), (12+0), (13+0), (12+2), (13+2), (12+4), (13+4) volume % combinations respectively and remaining AL6061 are planned for investigating the properties of hybrid composites.

The aluminium alloy AL6061 ingots were cut in power hacksaw machine to the small slices of 10 to 15 mm thickness to feed the materials in to the crucible. The required proportion of the ingots as per experimental plan is fed in to graphite crucible and melted by heating in the induction furnace at temperature of 850°C for 2 to 3 hours and melt the ingot above its liquidus temperature to formulate it in the form of semi-liquid state (around 600°C). The Silicon carbide and graphite particles in the right proportion as per the experimental plan were preheated to a temperature of 300°C to make their surface oxidized. In order to formulate with the molten aluminum the preheating process is performed. Preheated die is heated to a temperature of 200°C for proper solidification. During the reheating process of aluminium alloy at 750°C stirring is done with the help of mechanical stirrer which rotates at a speed of 600rpm. In the furnace the reinforcement powders are added to semi liquid aluminium alloy. Potassium hexaflurotitanate flux quantity is added after preheating it for 200°C for improving the wettability. Argon gas is passed in to the molten metal to remove the soluble gases present in the liquid state metal. Stirring of molten metal is carried for 5 minutes duration. The aluminum composite material reaches absolutely liquid state at the temperature of about 750°C and the completely melted aluminum hybrid composite is poured into the permanent mold die and subjected to solidification to produce the required specimen.

3.1 TENSILE TESTING

The tensile test establishes the ability of a material to withstand loads before elongation and the testing is conducted using extensometer testing machine. Ultimate tensile strength is calculated to find out maximum stress that a material can with stand under tensile loading. Test specimens are prepared according to ASTM E8-82 standards with each sample having 8mm in diameter and 60mm gauge length. The samples were fixed in Universal Testing Machine and tested until the failure of the specimen occurs. Tests were conducted in the specimen with different combinations of reinforcing materials and ultimate tensile strength and ductility were measured. Standard tensile test was conducted on the specimen that has been measured for its cross-sectional area and gauge length and placed in the testing machine and the extensioneter is attached. Concurrent readings of load and elongation were taken at uniform intervals of load. Uniaxial tensile test were conducted on the fabricated specimen to obtain data's regarding the behavior of a given material under gradually rising stress-strain conditions.

3.2 BRINELL HARDNESS TEST

Brinell hardness test are subjective by scratches on the surface and coarseness from other hardness tests. For achieving the bulk and precise measurement, micro hardness test on material particularly for those materials having heterogeneous structures are best suitable. Hardness test conducted as per ASTM E10 standard. A load of 250 kg was applied gradually on the specimen for 30 seconds using 10 mm diameter hard steel ball indenter and the indentation diameter was measured using a microscope at two direction right angles to each other and average diameter is noted for calculating the hardness. The hardness was calculated at three dissimilar locations of the specimen and the average value was obtained.

3.3 WEAR TESTING

Wear testing is carried out by the pin-on-disc apparatus. Pin-on-disc wear testing is a universally used method for abrasive wear of the material. As the name imply that the equipment consists of a "pin" in contact with the revolving disc. The contact surface of the pin will be flat, spherical or certainly of any suitable geometry, that of exact wear component. In pin-on-disc experimentation, the coefficient-of-friction is constantly observed for wear occurring, and the material removed is evaluated by weighing and /or measuring the contour of the ensuing wear track. Changes in the coefficient-of-friction are frequently investigative of a change in wear mechanism, even though marked variation are seen during the stages of wear tests as symmetry conditions will be established.

4. RESULT AND DISCUSSION

4.1 MICROSTRUCTURAL ANALYSIS

International Journal of Computer Sciences and Engineering

Vol.6(5), May 2018, E-ISSN: 2347-2693

The micrograph investigation evidently reveals the lack of dendrite morphology in all the composites fabricated for evaluation. The dendrite structure can be tailored during casting process which is subjective by several factors such as dendrite fragmentation, restraint of dendrite growth by the particles, and thermal conductivity, disparity between the particles and melt. Dendrite fragmentation can be recognized during shearing of early dendrite by the stirring action. During process it was established that the perturbation in the solute time, owing to the occurrence of particles can alter the dendrite tip radius and tip temperature. These consequences gives increase in dendrite to cell conversion as the density of particle is improved.




Fig 4.1 Microstructure Analysis of all the samples

4.2 TENSILE TEST

The composite has superior tensile strength than Al 6061 alloy with lower ductility. The increase in tensile strength of fabricated composite contrast with the alloy, Al 6061 is due to the consistent distribution of the reinforcement phases of SiC in the matrix form. The stress value raises with response holding time up to 30 minutes and then it decreases. Hence the optimal reaction holding time of Al 6061 alloy is 30 minutes and then it increases slightly. Compared to the Al 6061 alloys, the decrease in percentage elongation of the composite material may be due to presence of reinforcement particles in the composite material giving rise to increase in hardness.



Fig 4.2 Tensile samples

Table. 4.1 Tensile test results

SI. No.	Reinforcement percentage	Tensile Strength (Mpa)	Yield Strength (Mpa)	Elongatio n (%)
1	Al	230	218	19.1
2	Al/SIC-12p	265	257	18.2

International Journal of Computer Sciences and Engineering

3	Al/SiC- 12p/Gr-2p	263	258	18.4
4	Al/SiC- 12p/Gr-4p	260	256	18.5
5	Al/SiC-13p	271	265	18.0
6	Al/Sic- 13p/Gr-2p	269	262	18.1
7	Al/Sic- 13p/Gr-4p	268	260	18.3

4.3 BRINELL HARDNESS TEST

The hardness test conducted for the fabricated composites and their mixtures is shown in fig 4.4. From the result, an increasing tendency of hardness was examined with increase in weight fraction of SiC and relatively light decrease in hardness with the increase of Graphite. It is pointed out that the maximum hardness is observed at Al / (10% SiC+ 0% Gr), which leads to the deformation of the composite when subjected to strain. Amalgamation of fly ash particles with this composite considerably improves the hardness and also the deformation of the Aluminum matrix. It is observed that the combination of SiC with Graphite particles yields higher hardness than the aluminium. From this it concludes that the mechanical properties such as density, tensile strength, yield strength and hardness of the composites increases by increasing SiC in their mixtures and Graphite slightly decreases the Hardness, Yield strength and tensile strength value to a greater extent. While elongation the hybrid metal matrix composite decreases very much as that of the unreinforced aluminium. Adding magnesium in the composite improves the wettability between the reinforcement particles and improves the mechanical properties of the composites by solid solution strengthening. At the same, mechanical stirring at the time of semi-solid state increases the uniform distribution.



Fig 4.3 Hardness Test – samples

Table 4.1 Hardness	s Test Results

Samples	Reading 1	Reading 2	Reading 3	Average Hardness
1	79.8	79	80.5	79.7
2	86.2	86.8	87.7	86.9
3	85.3	85.8	84.8	85.3
4	84.1	83.9	83.5	83.8

Vol.6(5), May 2018, E-ISSN: 2347-2693

5	88	88.7	88.1	88.2
6	87.5	86.9	87.2	87.2
7	87.3	86.3	86.6	86.7

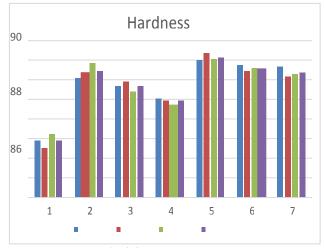


Fig 4.4 Hardness Graph

4.4 WEAR TEST

The wear test for the seven samples machined as per ASTM standards were shown in Fig 5.13 have practically tested for wear and the graphical results for the wear rates and coefficient of friction for each sample has been observed and studied. From the results of the wear tests on the above 7 samples, it is evident that addition of SiC and Graphite greatly reduces the wear rate due to SiC being a very hard substance with a very high density and Graphite which being softer reduces the impact stresses on the entire metal part. Also, Graphite plays a very major role in reducing the coefficient of friction as it is smooth. This has proven to reduce the wear rate on the entire composite and the increased composition of Graphite further reduces metal wear.




Fig 4.5 Wear test specimen

5. CONCLUSION

Graphite being a soft material reduces consequence of wear on the composite and reduced coefficient of friction. The addition of Graphite has a lower impact on material density
and weight than silicon while it only negatively impacts the
hardness of the composite. The addition of SiC particles in
the alloy have significantly improved the hardness and wear
properties of fabricated composites. The hardness value
decreased (both micro and macro) as the content of Gr
particles increased in the composite (Table 5.3) this may be
due to low hardness of Gr compared to that of aluminum.[7]Bala
Moh
Moh[8][8][8][9]Male

particles increased in the composite (Table 5.3) this may be due to low hardness of Gr compared to that of aluminum. The ultimate tensile strength decreases with increase in the content of Gr particles from 265 MPa at 0% addition of Gr particles to a minimum of 260 MPa at 4% addition of Gr particles. This decrease in ultimate tensile strength may be due to presence of Gr particulates into metal matrix, which is soft particles which acts as impurities in the molten metal and increases the porosity content due to which strength of composites decreased. Thus, the produced cast composite has the following properties:

• The composites show a 15-17% increase in tensile strength and 17-21% increase in yield strength mainly due to SiC and a maximum of 3% decrease in both properties due to the addition of Graphite.

• It shows a 5-8% increase in hardness where similarly SiC contributes to this and Graphite reduced Hardness by 1% at 4% composition.

• Wear test reveals that Graphite is successful at reducing wear by 16% in the Sample 7 (Al/SiC-13p/Gr-4p) The conclusion is that the added Graphite in the SiC reinforced Al6061 reduces wear rate, thereby improving its life in the broad set of applications.

REFERENCE

- Saravanan C, Subramanian K, Ananda Krishnan V, Sankara Narayanan R (2015) "Effect of particulate reinforced Aluminium metal matrix composite – A Review" Mechanics and Mechanical Engineering Vol. 19, No.1 pp23-30.
- [2] Baradeswaran A, Vettivel S.C, Elaya Perumal A, Selvakumar N, Franklin Issac R (2014) "Experimental investigation on mechanical behaviour, modelling and optimization of wear parameters of B4C and graphite reinforced aluminium hybrid composites" Materials and Design 63 pp620-632.
- [3] Dinesh kumar, Jasmeet Singh (2014) "Comparitive investigation of mechanical properties of Aluminium based hybrid metal matrix composites" International Journal of Engineering Research and Applications ISSN: 2248-9622 pp5-9.
- [4] Maheswaran P, Thomas Renald C.J (2014) "Investigation on wear behaviour of Al6061 - Al2O3–graphite hybrid metal matrix composites using Artificial Neural Network" International Journal of Current Engineering and Technology E-ISSN 2277-4106, pp363-367.
- [5] Fakruddinali J Y, Noor Ahmed R, BadarinarayanK S, Abrar Ahamed (2015) "Wear Behaviour of Al 6061-SiC-Gr Hybrid Composites" International Journal of Innovati ve Research in Science, Engineering and Technology, Vol. 4, Issue 9 pp8220-8225.
- [6] Mosleh-Shirazi S, Akhlaghi F, Li D.Y (2016) "Effect of graphite content on the wear behavior of Al/2SiC/Gr hybrid nano-composites respectively in the ambient environment and an acidic solution" Tribology International 103 pp620–628.

- Vol.6(5), May 2018, E-ISSN: 2347-2693
- [7] Balasivanandha Prabu S, Karunamoorthy L, Kathiresan S, Mohan B (2006) "Influence of stirring speed and stirring time on distribution of particles in cast metal matrix composite" Journal of Materials Processing Technology 171 pp268–273.
- [8] Dunia Abdul Saheb (2011) "Aluminum silicon carbide and Aluminum graphite particulate composites" ARPN Journal of Engineering and Applied Sciences, vol. 6, no. 10 ISSN: 1819-6608 pp41-46.
- [9] Maleki, B. Niroumand & A. Shafyei. "Effects of squeeze casting parameters on density, macrostructure and hardness of LM13 alloy" Materials Science and Engineering, A 428 (2006) 135–140.
- [10] Adem Onat. "Mechanical and dry sliding wear properties of silicon carbide particulate reinforced aluminium-copper alloy matrix composites produced by direct squeeze casting method" Journal of Alloys and Compounds, 489 (2010) 119–124.
- [11] P. Vijian & V.P. Arunachalam. "Optimization of squeeze cast parameters of LM6 aluminium alloy for surface roughness using Taguchi method" Journal of Materials Processing Technology, 180 (2006) 161–166.
- [12] D.J. Britnell & K. Neailey. "Macrosegregation in thin walled castings produced via the direct squeeze casting process" Journal of Materials Processing Technology, 138 (2003) 306– 310.
- [13] L.J. Yang. "The effect of casting temperature on the properties of squeeze cast aluminium and zinc alloys" Journal of Materials Processing Technology, 140 (2003) 391–396.
- [14] Hashem F. El-Labban, M. Abdelaziz & Essam R.I. Mahmoud. "Preparation and characterization of squeeze cast-Al–Si piston alloy reinforced by Ni and nano-Al2O3 particles" Journal of King Saud University - Engineering Sciences, Volume 28, Issue 2, July 2016, Pages 230-239.
- [15] Stefanos M. Skolianos, Grigoris Kiourtsidis & Thomas Xatzifotiou. "Effect of applied pressure on the microstructure and mechanical properties of squeeze-cast aluminum AA6061 alloy" Materials Science and Engineering, A231 (1997) 17–24.
- [16] Yuan Lu, Jianfeng Yang, Weizhong Lu, Rongzhen Liu, Guanjun Qiao & Chonggao Bao. "The mechanical properties of co-continuous Si3N4/Al composites manufactured by squeeze casting" Materials Science and Engineering, A 527 (2010) 6289–6299.
- [17] M.T. Abou El-khair. "Microstructure characterization and tensile properties of squeeze-cast AlSiMg alloys" Materials Letters, 59 (2005) 894–900.
- [18] C.H. Fan, Z.H. Chen*, W.Q. He, J.H. Chen & D. Chen. "Effects of the casting temperature on microstructure and mechanical properties of the squeeze-cast Al–Zn–Mg–Cu alloy" Journal of Alloys and Compounds, 504 (2010) L42–L45.
- [19] Shuangjie Chu & Renjie Wu. "The structure and bending properties of squeeze-cast composites of A356 aluminium alloy reinforced with alumina particles" Composites Science and Technology. 59 (1999) 157-162.
- [20] Jianbin Zhu & Hong Yan. "Fabrication of an A356/fly-ashmullite interpenetrating composite and its wear properties" Ceramics International, Volume 43, Issue 15, 15 October 2017, Pages 12996-13003.
- [21] O. P. Modi, B. K. Prasad, A. H. Yegneswaran & M. L. Vaidya. "Dry sliding wear behaviour of squeeze cast aluminium alloysilicon carbide composites" Materials Science and Engineering, A 151 (1992) 235-245.
- [22] K. Sukumaran, K.K. Ravikumar, S.G.K. Pillai, T.P.D. Rajan, M. Ravi, R.M. Pillai & B.C. Pai. "Studies on squeeze casting of Al 2124 alloy and 2124-10% SiCp metal matrix composite" Materials Science and Engineering, A 490 (2008) 235–241.

- [23] E. Hajjari, M. Divandari & A.R. Mirhabibi. "The effect of applied pressure on fracture surface and tensile properties of nickel coated continuous carbon fiber reinforced aluminum composites fabricated by squeeze casting" Materials and Design, 31 (2010) 2381–2386.
- [24] P. Vijian & V.P. Arunachalam. "Modelling and multi objective optimization of LM24 aluminium alloy squeeze cast process parameters using genetic algorithm" Journal of Materials Processing Technology, 186 (2007) 82–86.
- [25] Guoping Liu, Qudong Wang, Teng Liu, Bing Ye, Haiyan Jiang & Wenjiang Ding. "Effect of T6 heat treatment on

microstructure and mechanical property of 6101/A356 bimetal fabricated by squeeze casting" Materials Science & Engineering A, S0921-5093(2017)30542-30547.

- [26] Adem Onat. "Mechanical and dry sliding wear properties of silicon carbide particulate reinforced aluminium-copper alloy matrix composites produced by direct squeeze casting method" Journal of Alloys and Compounds, 489 (2010) 119–124.
- [27] R.G. Guana, b, Z.Y. Zhaoa, Y.D. Lib, T.J. Chenb, S.X. Xuc & P.X. Qica. "Microstructure and properties of squeeze cast A356 alloy processed with a vibrating slope" Journal of Materials Processing Technology, 229 (2016) 514–519.