# Automatic Human Age Estimation System for Face Images

# Mittala Thulasi<sup>1\*</sup>, Chandra Mohan Reddy Sivappagari<sup>2</sup>

<sup>1,2</sup>Department of Electronics and Communication Engineering, JNTUA College of Engineering, Pulivendula, A.P, India

Corresponding Author: thulasimittala@gmail.com, Mob: +91-7901280481

#### Available online at: www.ijcseonline.org

#### Accepted: 24/Jul/2018, Published: 31/July/2018

*Abstract*- human face based agreetimation is one of the key problems which are still faced now days in the vision of computer and recognition of patterns. For a facial image in order to identify the accurate age huge face data is supposed to be attached to the age labels in order to make the algorithms more effective. On the utilization of training data which is labelled weakly or is either unlabelled this imposes a constraint. For example, in the social networks huge number of human photos is there. No age label is offered by these images but the age difference can easily be derived for the pair of an image when a person is same. The age accuracy estimation can be brought about by the suggested scheme based on novel learning to take benefit of data which is labelled weakly with the help of CNN which is an abbreviation of Convolution neural network. In case of repair of an image, the divergence suggested by Kullback-Leibler is applied and this is done to embed the information which is different on the basis of age. The loss of entropy and cross entropy is applied adaptively on all the images in order to get a single and unified peak value. To drive the neural network so as to understand the gradual ages from the information of age differentiation the combination of these losses are designed. With one hundred thousand images of faces which are attached along with their data taken we can also contribute to a data set. With the personal identity and time stamp each image is labelled. It is shown by the two aging faces data bases on the experimentation analysis that for this kind of learning system there are a lot of advantages and one can also achieve state to art performance.

Keywords-Age estimation, age difference, convolution neural networks, K-L divergence distance.

#### I. INTRODUCTION

As the transporter of the critical data, bunches of properties are reflected by the human confront for example age, sexual based orientation, feelings and moods, articulation, general character etc. As the time progresses the process of human maturing changes the appearance of faces which can also somehow represent the inclination of the human conduct. There is a distinct maturation though in all the human beings, different structures in the various age groups are indicated by maturing. Some broad changes are also there which still occur along with likeness which simply can be depicted by us. A nonverbal information in the significant amount can be offered by the human faces for the communication form which is said to be human to human. One can induce the human age straight forwardly by the facial appearance and examples for individuals which are similar, on their appearance the process of maturing is unfolded by the photographs which are taken. When the interim is more extended there is a likelihood of more divergent type of changes as mentioned below in the figure number 1. The data from age which is collected assumed as an imperative part in the connection of human personal computers and the

frameworks of artificial intelligence and also share undertakings which are numerous related to face. For example, location can be confronted along with the acknowledgement, there is a wide potential in the picturebased estimation of human age for example, the information obtained statistically for the grocery stores and other open place, interfaces which are particular to any age and depend on the human face, ads which are situated on age for the business, in the light of old photographs the business the human Ids etc. A Deep Cross-

Population (DCP) age estimation model to achieve this goal. Instead of manually designing aging features, the DCP age estimation model is based on a Convolutional Neural Network (CNN) which automatically extracts aging features from the input face images [2]. Recently, convolutional network sand deep learnings schemes have been successfully employed form any tasks related to facial analyses, including face detection face alignment [3], face verification [4], and demographic estimation [5].

In this paper, introduction of the related work system is mentioned while in the next section, the work which is related with the previous practices is shown. The methodology is shown in section III, Section IV contain the results and discussion, section V contains the conclusion and future scope.

#### **II. RELATED WORK**

Face Age Classification on Consumer Images with Gabor Feature and Fuzzy LDA Method: -As we as a whole know, confront age estimation assignment isn't trying for PC, yet even hard for human now and again, be that as it may, coarse age arrangement, for example, grouping human face as infant, kid, grown-up or senior individuals is significantly less requesting for human. In this paper, we attempt to uncover the potential age arrangement intensity of PC on faces from purchaser pictures which are taken under different conditions. Gabor incorporate is removed and used as a piece of LDA classifiers. So as to take care of the characteristic age uncertainty issue, a fluffy rendition LDA is presented through characterizing age enrolment capacities. Deliberate near trial comes about demonstrate that the proposed strategy with Gabor includes and fluffy LDA can accomplish better age grouping accuracy in customer pictures.

Picture Based Human by Manifold Learning and Locally Adjusted Robust Regression. Picture Processing: -Evaluating human age consequently by means of facial picture examination has heaps of potential true applications, for example, human PC connection and interactive media correspondence. In any case, it is as yet a testing issue for the current PC vision frameworks to naturally and adequately evaluate human ages. The maturing procedure is dictated by the individual's quality, as well as numerous outside elements, for example, wellbeing, living style, living area, and climate conditions. Guys and females may likewise age in an unexpected way. The momentum age estimation execution is as yet not adequate for common sense utilize and more exertion must be put into this exploration heading. In this paper, we present the age complex learning plan for removing face maturing highlights and outline a privately balanced hearty regress or for learning and forecast of human ages. The novel approach enhances the age estimation precision fundamentally finished every past strategy. The value of the proposed approaches for picture-based age estimation is appeared by broad investigations on a substantial interior age database and people in general accessible FG-NET database.

#### **III. METHODOLOGY**

In the past few years, in the age estimation of human face the research has been conducted. The paper which is most punctual was supplied in the age order territory by Kwon and Lobo for the suggested work. They proposed a human age arrangement technique in light of the crania-facial

© 2018, IJCSE All Rights Reserved

advancement hypothesis and skin wrinkle examination, where the human appearances are ordered into three gatherings, to be specific, infants, youthful and senior grownups. Embraced the measurable face, Demonstrate, AAMs which is an abbreviation of active appearance models in order to keep the surface data and shape separate for the facial photographs. There is a speaking of mature design to the capacity which is quadratic and is known as maturation capacity. Afterward, proposed the Aging example Subspace (AGES) calculation in view of the subspace prepared on an information structure called maturing design vector. Yan et al. viewed age estimation as a relapse issue with nonnegative name interims and tackled the issue through semi distinct programming. They additionally proposed an EM calculation to tackle the relapse issue and accelerate the enhancement procedure. Rather than taking in a particular maturing design for every person, a typical maturing pattern or example can be gained from numerous people at various ages. One conceivable approach to take in the basic maturing design is the age complex which uses a complex installing strategy to take in the low-dimensional maturing pattern from numerous face pictures at each age. From that point onward, different maturing highlights were produced in the estimation of facial age. The facial element which is based on maturing is kept engaged by the show or appearance.

Measure of unlabeled video data drives us to state-of thecraftsmanship age estimation execution. -Another comparable research points as of late is clear age estimation. In the opposition composed by Cha Learn age is named by various volunteers given just the pictures containing the single people. Analysed with genuine age, the clarified evident age could be variable, however the mean of marks from various annotators are profoundly steady also, in this manner can be described as the unmistakable age. Additionally, both embraced the profound learning system also, name conveyance learning for evident age estimation. In crafted by the consolidated age classifier and age

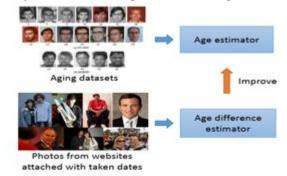


Fig 1: Schematic illustration of estimating human age through the image without age label

## International Journal of Computer Sciences and Engineering

Age Difference Data Collection: - with the year names, preparation of the profound age estimator contrast. On the sites for the picture there are various assets. For example, Flickr.com the photographs of so many people are there with the data transfers. For the data set to be assembled, a great many photographs are questioned as we slither from the data set of LFW.

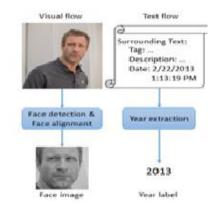


Fig 2:The age difference dataset construction

A. TRAINING OBJECTIVE FOR AGE-LABELED **IMAGES:** -To begin with, prepare an age estimator in view of the current maturing dataset. Given facial pictures with their ages, the age show ought to give steady assessed ages to these pictures. In this progression, we take after crafted by Gang et al. [6], furthermore; investigate the name dissemination in the misfortune work. The focal points of name dissemination, particularly for age estimation undertaking, has been shown in numerous examination works. In this paper, we utilize Gaussian dispersion to demonstrate the mark appropriation of ages. Let C = f1; 2; ...; cg signify the set of conceivable ground truth ages. Lm = (lm1; lm2; :::; lmc ) is the name dissemination for the m-th picture. In this paper, we set m as the portrayal of a picture. Given an ordered age a 2 C, we figure the mark circulation Lm as takes after. The conveyance of ages fa - 2; a - 1; an; a+1; a+2g is computed as lai m = lma  $\times$  e - (an ai)2 2 $\theta$ , where the Gaussian capacity has the mean esteem ai and fluctuation  $\theta$ . For different ages, we simply let lai m = 0. At long last, a standardization procedure is ascertained to make beyond any doubt that Pc j Imj = 1.

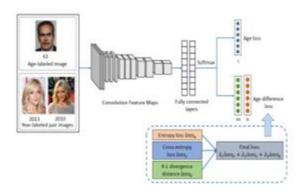


Fig 3:An overview of the proposed deep architecture for robust age estimation.

In the proposed profound design, the Kullback-Leibler (KL) divergences separate is set to evaluate the difference between the anticipated name circulation to the ground truth dissemination. As indicated by the meaning of K-L divergences, the separation between two probabilities P and Q is

$$D_{KL}(P \parallel Q) = \sum_{i} P_{i} \log \frac{P_{i}}{Q_{i}}$$
$$= \sum_{i} p_{i} \log(Q_{i}) - Q_{i} \log(Q_{i}) \quad (1)$$

Specifically, given the preparation information with the Gaussian mark circulation, after through the mutual suborganize, a picture m is mapped to a c-dimensional likelihood score Qm 2 Rc (Qj m =  $\exp(\text{fmj})$ ) = Pc k=1  $\exp(\text{fmk})$ ), where fm is the dimensional middle of the road highlight of the yield of the mutual sub-organize for the picture m and Qj m is the likelihood that picture m is in age j. The misfortune for the picture m is characterized by

$$\min loss = \sum_{c}^{j=1} \boldsymbol{l}_{m}^{j} \log(\boldsymbol{l}_{m}^{j}) - \boldsymbol{l}_{m}^{j} \log(\boldsymbol{Q}_{m}^{j})$$
$$= \sum_{c}^{j=1} - \boldsymbol{l}_{m}^{j} \log(\boldsymbol{Q}_{m}^{j})$$
(2)

We optimize the network parameters via back propagation. It is a common sense that the gradient of the soft max functions

$$\frac{\partial \boldsymbol{Q}_{m}^{\prime}}{\partial f_{m}^{j}} = \boldsymbol{Q}_{m}^{j} \left(1 - \boldsymbol{Q}_{m}^{j}\right) \quad (3)$$

**OBJECTIVE** C. TRAINING FOR NON-AGE-LABELED IMAGES: the assessment of age contrast is needed between the two appearances in this type of progression. Without any age mark a picture which is taken, the age distinction can be used by us so as to make the estimator of the age contrast. For example, if n and m is the picture given with the year names, k is the considered distinction of years as the contrast of age. In such fields, from a similar individual we collect the combination of pictures. With stacked convolution layers the mutual sub coordinate is there, into the c dimensional likelihood there is a mapping of two pictures for the appropriation. The classes of ages are Qn and Qi crosswise. For the estimation of data to measure the age contrast, three sorts of misfortune capacities are performed by us deliberately to make use of conveyances likelihood. Surtax meaning also represent that Qn k = exp(fnk) = Pc k=1 exp(fnk). The c dimensional middle element is fn for the sub organize mutual yield for the images or photographs and for the picture n Onk is the likelihood whereas age is represented as k. In the figure number 8 mentioned below the misfortune systems are represented along with the loss of entropy. At the same time we know that the system yield is a probable appropriation over the age run which is conceivable, the likelihood of every age class is demonstrated by every passes. When the vector of age likelihood is given the solitary pinnacle needs to have a cluster as opposed to be conveyed consistently. To fulfil the prerequisite, we pick the entropy misfortune. There will be 0 loss of entropy which can be mentioned in the section number 1 if there is any chance of it while others are taken as 0. If there is any case where there are uniform qualities the loss of entropy is supposed to be biggest. For the picture n the loss of entropy can be characterised as

$$loss_{e} = -\sum_{k=1}^{c} Q_{nk} \log(Q_{nk}) \qquad (4)$$

Before deriving the backward function, the gradient of *Qnk* with respect to *fnk* is

$$\frac{\partial Q_{nk}}{\partial f_{np}} = Q_{nk} \left( \delta(k=p) - Q_{np} \right)$$
(5)

The notation  $\delta(k = p)$  is 1 if k = p; otherwise 0. According to the definition of the SoftMax function this equation can be formulated.

**Cross Entropy Loss:** - In any case when the age is supposed to be distinctive for the pictures of faces, the pictures are n and m whereas k is the age in years. As compared to picture m accepting the picture k is seen to be more youthful. This is the point where picture is supposed to be near to the point c. M period of pictures with k years old time are supposed to be

highly seasoned. As mentioned in this, c - K to c can be deduced by us for the n picture in components where by the image is taken as zero for the loss of entropy and for the picture m the components are considered as 0 to k. Picture n is taken for example here, the soft yield is obtained by us in the sections which are two in number and comprise of components of estimation from 0 to c - K as Q1 n while the summation of remains is Q2 n. This is equivalent to a twofold classifier. At that point we set a double vector b = (1; 0) and execute the cross-entropy misfortune to gauge the separation between the (Q1 n; Q2 n) and the twofold vector b. The cross-entropy misfortune for picture n is characterized as

$$loss_{c} = -\sum_{i=1}^{2} b_{i} \log \left( \boldsymbol{Q}_{n}^{i} \right) = -\log \left( \boldsymbol{Q}_{n}^{i} \right)$$
(6)

**Translation K-L Divergence Loss:** Given a couple of pictures with age contrast K of a similar individual, the age likelihood appropriations ought to be surmised after an interpretation of all sections with K steps. In this progression, we outline an interpretation Kullback-Leibler (K-L) disparity misfortune capacity to measure the disparity between the disseminations of picture n and the interpreted conveyance of picture.

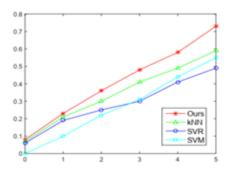


Fig 4: The CS curve of age estimation on the datasets merged with FG-NET and MORPH.

We first contrast our approach and customary hand-made based calculations. RED-SVM [41], k-closest neighbours (NN), Bolster Vector Machine (SVM) and Support Vector Regression (SVR) are chosen as the baselines. RED-SVM is a positioning-based calculation of age estimator. SVM respects the age estimation as a solitary characterization issue and SVR views it as the relapse issue.

#### International Journal of Computer Sciences and Engineering

### **IV. RESULTS AND DISCUSSION**

The following results are obtained by us neural network algorithm. Results are obtained for different faces as shown delaine. This result, having three output images and one input image, they are input image, face detection image, face parts detection image and estimation age



Fig 5(a): Input image

Fig 6(a): Input image



*Fig* 6(*b*): *Face detection and face part detection* 



Fig 5(b): Face detection and face part detection

The estimated age is (10 to20)			
	ОК		

*Fig* (*c*): *Dialogue Showing estimated age* 



Fig 6(c): Dialogue Showing estimated age



Fig 7(a): Input image

# Vol.6(7), Jul 2018, E-ISSN: 2347-2693



Fig 7(b): Face detection and face part detection

The estimated age is (30 to40)			
	ОК		

*Fig* 7(*c*): *Dialogue Showing estimated age* 

# V. CONCLUSION AND FUTURE SCOPE

The research which is conducted here represents the issue of estimation of age in the absence of any age marked stamping and an approach is also suggested to manage the human face age detection with the help of information for the age refinement. There are different significant loss of comparable subjects given several face pictures are taken, the age related information is often mishandled by us from the pictures of qualification of age by the new method of CNN which is an abbreviation of convolution neural network. A significant age estimator is amassed at first by us in the perspective of the data sets with developing standards. Kullback-Leibler presented a symmetric difference which is seen to work best at the CNN layers as the adversity work. To the plot of incident work we use the name scattering. Three mishap deals are designed by us with the surtax layer ad its most noteworthy purpose which is taken for the qualification of age. To the fruition show the test comes and many advantages of it are shown in the system of refined learning and the execution workman ship with state to art yield. Exact age and gender is obtained in this paper.

### REFERENCES

- [1]. GoudongGuo,YunFu,Thomas S Huang,and Charles R Dyer,Locally adjusted robust registration for human age estimation.In Proceedings of the 2008 IEEE work shop on Applications of Computer vision,pages 1-6,2008
- [2]. Jiwen Lu, Venice Erin Liong, and Jie Zhou. Cost-fragile neighborhood parallel incorporate learning for facial age estimation. Picture Processing, IEEE Exchanges on, 24(12):5356–5368,2015
- [3]. Y.Sun,X.Wang,X.Tang,Deepconvolutionalnetworkcascad eforfacialpointde-tection,in:CVPR,IEEE,2013,pp.3476– 3483.
- [4]. Y.Taigman, M.Yang, M.Ranzato, L.Wolf, Deepface: closingt hegaptohumanlevelperformanceinfaceverification, in: Conf erenceonComputerVisionandPatternRecognition(CVPR), 2014, IEEE, 2014, pp. 1701–1708.
- [5]. M.Yang,S.Zhu,F.Lv,K.Yu,Correspondencedrivenadaptati onforhumanprofilerecognition,in:ConferenceonComputer VisionandPatternRecognition(CVPR),2011,IEEE,2011,pp .505–512.
- [6]. Xin Geng, Chao Yin, and Zhi-Hua Zhou. Facial age estimation by picking up from stamp scatterings. Case Analysis and Machine Knowledge, IEEE Transactions on, 35(10):2401–2412, 2013

# AUTHOR'S PROFILE

*M.Thulasi* studied B.TECH from K.S.R.Colege of Engineeringl, Kadapa, Andhra Pradesh. And now pursuing Master of Technology in Digital Electronics and Communication Systems from JNTUA College of Engineering, Pulivendula, Andhra Pradesh.



*Dr. Chandra Mohan Reddy Sivappagari* is currentlyworking as Associate Professor of ECE, JNTUA College of Engineering Pulivendula, Andhra Pradesh, India since 2006. He is a member of IEEE, life member of IE (I), ISTE and IAENG. He has published more than



40 research papers in reputed both in international and national journals and conferences. His main research work focuses on Signal & Image Processing and Internet of Things. He has 17 years of teaching experience and 8 years of research experience.